

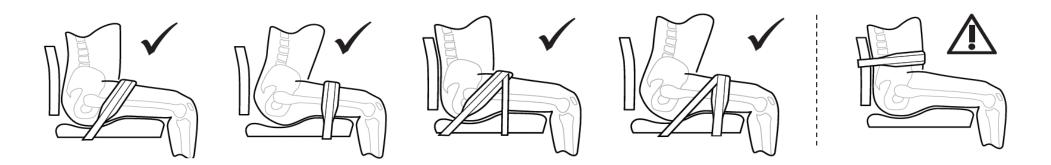
Wheelchair Mounting Hardware Compatibility Specifications

How to Select Mounting Hardware	2
Metal Flat-Mount™ End-Fitting	4
Metal Cinch-Mount™ End-Fitting	5
Plastic Flat-Mount™ End-Fitting	6
Plastic Cinch-Mount™ End-Fitting	7
Cam Buckle	8
FrameSaver™ Clamp	9
Frame Clamp	10
Band Clamp	11
20° Seat Mounting Bracket	12
90° Seat Mounting Bracket	13
6mm T-Slot Fastener Kit	14
10mm T-Slot Fastener Kit	15

D12-0403-30

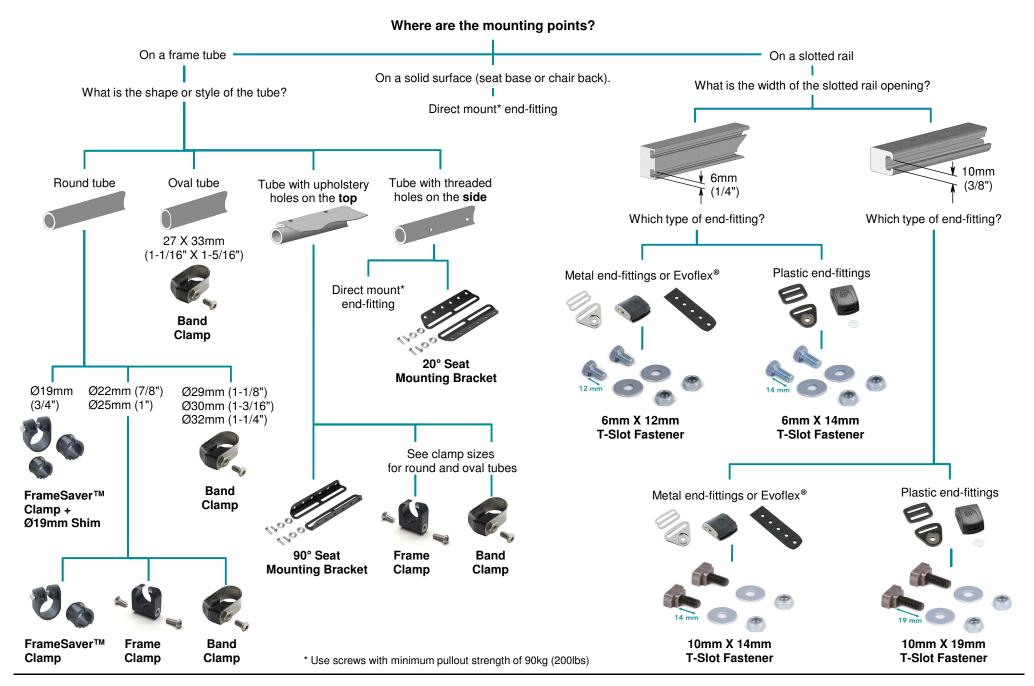
How to Select Mounting Hardware

- 1. Based on clinical goals and individual needs, determine the most effective position and angle for the belt or harness. See examples below.
- 2. Locate desired mounting points on the wheelchair frame or seating system.
- 3. Select the appropriate mounting hardware. See next page.



D12-0403-30

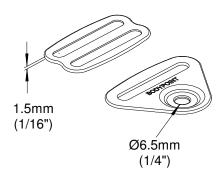




Part Number Prefix

Mounting Options

Metal Flat-Mount™ End-Fitting

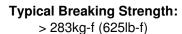


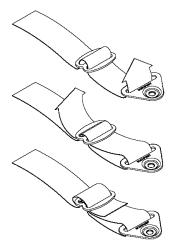
HKA1-R 25mm (1") HKA1-G 38mm (1-1/2") HKA1-B 50mm (2")



Mount on round tube with FrameSaver™ Clamp







Threading webbing through the end-fitting



Mount on 6mm slotted rail with 6mm T-Slot Fastener (HKA6-12MM)



Direct mount* on tube with threaded holes



Direct mount* on solid surface

^{*}Requires M6 (1/4") mounting screws with minimum pullout strength of 90kg (200lbs). Not included.

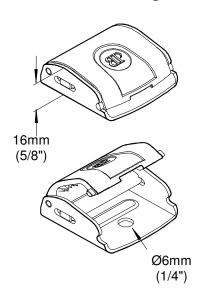
Part Number Prefix

HKA2-R 25mm (1")

HKA2-G 38mm (1-1/2") **HKA2-B** 50mm (2")

Mounting Options

Metal Cinch-Mount™ End-Fitting

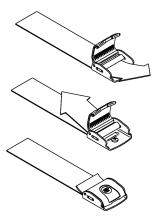


Material:

Chrome plated steel, nickel plated pins, plastic cover

Typical Breaking Strength:

25mm (1") 453kg-f (1000lb-f) 38mm (1-1/2") 794kg-f (1750lb-f) 50mm (2") 521kg-f (1150lb-f)



Threading webbing through the end-fitting



Mount on round tube with Band Clamp



Mount on 6mm slotted rail with 6mm T-Slot Fastener (HKA6-12MM)



Direct mount* on tube with threaded holes



Direct mount* on solid surface

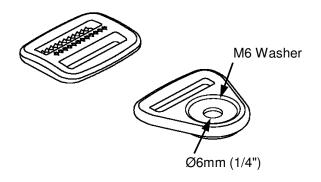
*Requires M6 (1/4") mounting screws with minimum pullout strength of 90kg (200lbs). Not included.

Part Number Prefix

Mounting Options

Plastic Flat-Mount™ End-Fitting

HKA31-25MM 25mm (1")

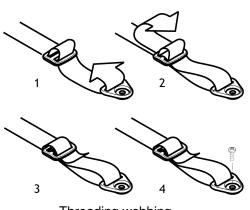


Material:

Plastic, stainless steel washer

Typical Breaking Strength:

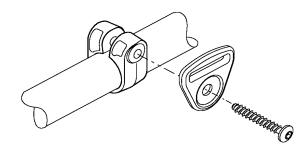
105kg-f (232lb-f)



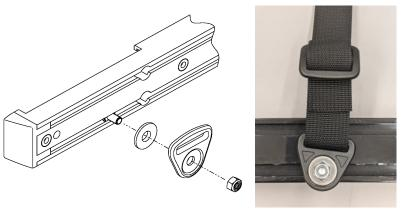
Threading webbing through the end-fitting



Direct mount on solid surface Requires M6 (1/4") mounting screws with minimum pullout strength of 90kg (200lbs). Not included.



Mount on round tube with FrameSaver™ Clamp



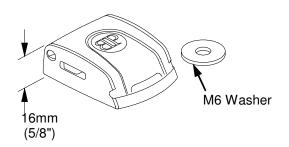
Mount on 6mm slotted rail with 6mm T-Slot Fastener (HKA6-14MM)

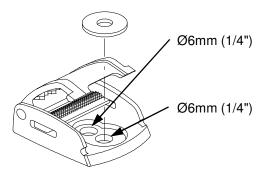
Part Number Prefix

Mounting Options

Plastic Cinch-Mount™ End-Fitting

HKA32-25MM 25mm (1")






Material:

Plastic, zinc-plated washer

Typical Breaking Strength:

113kg-f (250lb-f)









Threading webbing through the end-fitting

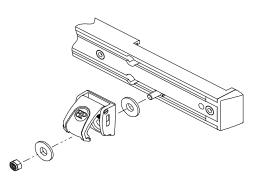




With Shoulder Harness Strap Guides, using M6 X 8mm screws in threaded holes of Strap Guides



Direct mount on solid surface Requires M6 (1/4") mounting screws with minimum pullout strength of 90kg (200lbs). Not included.



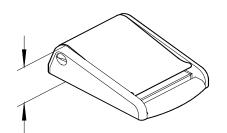


Mount on 6mm slotted rail with 6mm T-Slot Fastener (HKA6-14MM)

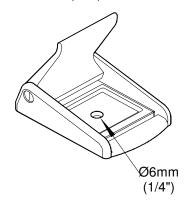
Part Number Prefix

Mounting Options

Cam Buckle



FS032 = 14mm (9/16") FS033 = 21.5mm (7/8") FS034 = 21.5mm (7/8")



Material: Plastic

Typical Breaking Strength:

25mm (1") = 27kg-f (60lb-f) 38mm (1-1/2") = 163kg-f (360lb-f) 50mm (2") = 90kg-f (200lb-f) **FS032-2** 25mm (1") 1" cam buckle is suitable for users up to 75kg. **FS033-2** 38mm (1-1/2") 1-1/2" and 2" cam buckles are suitable for all users. **FS034-2** 50mm (2")



Direct mount on solid surface Requires M6 (1/4") mounting screws with minimum pullout strength of 90kg (200lbs). Not included.

Part Number Prefix

Mounting Options

FrameSaver™ Clamp



HW303-B Ø25mm (1") Ø22mm (7/8") shim For manual chairs with \emptyset 19, 22, 25mm (3/4", 7/8" or 1") round tubing



FrameSaver™ Clamp on round tube

FrameSaver™ Shim



HW303-19SHIM Ø19mm (3/4")



With Metal Cinch-Mount™ End-Fitting

Material:

Nylon, zinc-plated screw

Tools:

4mm (5/32") hex key



Typical Breaking Strength:

567kg-f (1,250lb-f)

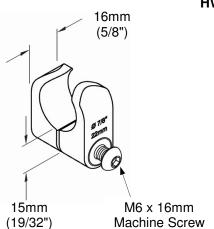


With Metal Flat-Mount™ End-Fitting

Part Number Prefix

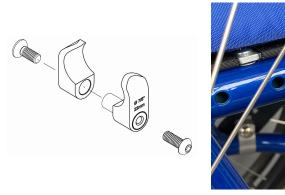
Mounting Options

Frame Clamp



HW310-22-A Ø22mm (7/8") **HW310-25-A** Ø25mm (1")

For manual chairs with Ø22 or 25mm (7/8" or 1") round tubing



Mount under upholstery strip on round tube

Material:

Anodized aluminum, stainless steel screws

Tools:

4mm (5/32") hex key



Typical Breaking Strength:

362kg-f (800lb-f)



With Metal Flat-Mount™ End-Fitting

Quick Release Knobs FA812-BP







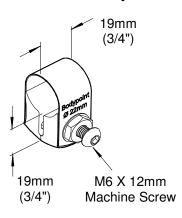


Mount on shower chairs with Bath Belts and Quick Release Knobs

Part Number Prefix

Mounting Options

Band Clamp



HW320-22 22mm (7/8") HW320-25 25mm (1") HW320-29 29mm (1-1/8") HW320-30 30mm (1-3/16") HW320-32 32mm (1-1/4") HW320-27X33 27mm X 33mm OVAL (1-1/16" X 1-5/16") For manual chairs with Ø22, 25, 29, 30, 32mm round tubing, or 27 X 33mm oval tubing



Mount under upholstery strip on round tube

Material:

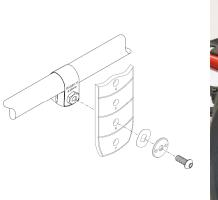
Stainless steel, plastic

Tools:

13mm wrench & 4mm (5/32") hex key



Typical Breaking Strength: 1270kg-f (2800lb-f)






With Evoflex® Hip Belt, using Evoflex® wave spring washer, flange nut and Band Clamp M6 X 12mm screw

Quick Release Knobs FA812-BP



For use with Band Clamps on shower chairs. See images on Frame Clamp page.





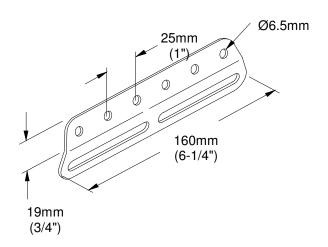
Mount on shower chairs with Bath Belts

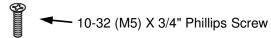
Part Number Prefix

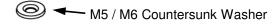
Mounting Options

20° Seat Mounting Bracket

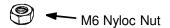
HW200-20











Material:

Heat-treated and powder-coated steel bracket, stainless steel Phillips screw and countersunk washer, nickel-plated truss head screw, zinc plated nut

Tools:

No.2 Phillips screwdriver, 10mm wrench & 4mm (5/32") hex key





Mount on tube with threaded holes



With Metal Flat-Mount™ End-Fitting, using Seat Mounting Bracket M6 X 10mm screw



With Evoflex® Hip Belt, using Evoflex® M6 X 8mm screw, wave spring washer, flange nut



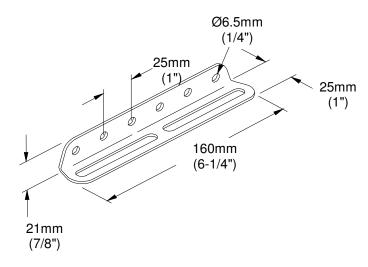
Mounting Plastic Flat-Mount[™] and Plastic Cinch-Mount[™] End-Fittings on Seat Mounting Brackets requires M6 X 12mm screws. Not included.

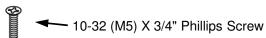
Part Number Prefix

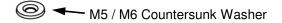
Mounting Options

90° Seat Mounting Bracket

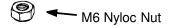
HW200-90











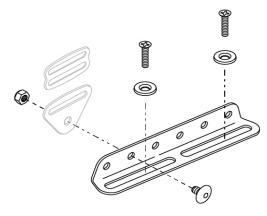
Material:

Heat-treated and powder-coated steel bracket, stainless steel Phillips screw and countersunk washer, nickel-plated truss head screw, zinc plated nut

Tools:

No.2 Phillips screwdriver, 10mm wrench & 4mm (5/32") hex key





With Metal Flat-Mount™ End-Fitting, using Seat Mounting Bracket M6 x 10mm screw



Mount on upholstery strip with Evoflex® Hip Belt, using Evoflex® M6 X 8mm screw, wave spring washer, and flange nut



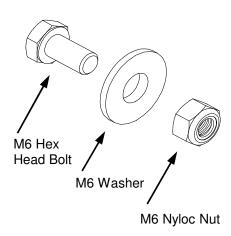
Mounting Plastic Flat-Mount[™] and Plastic Cinch-Mount[™] End-Fittings on Seat Mounting Brackets requires M6 X 12mm screws. Not included.

Part Number Prefix

Mounting Options

6mm T-Slot Fastener Mounting Kit

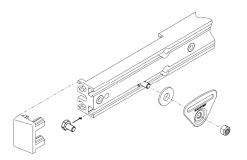
Compatible with Permobil and Netti slotted rails



HKA6-12MM

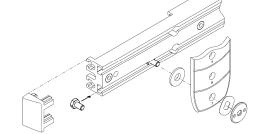
M6 X 12mm bolt for metal end-fittings and Evoflex®

HKA6-14MM M6 X 14mm bolt for plastic end-fittings





With Metal Flat-Mount™ End-Fitting using HKA6-12MM





With Evoflex® Hip Belt, using HKA6-12MM bolt and washer, and Evoflex® wave spring washer and flange nut

Tools:

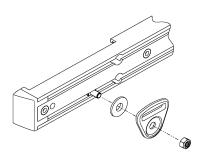
Material: Zinc-plated screw and nut, stainless steel washer

10mm wrench



Typical Breaking Strength:

770kg-f (1,696lb-f)





With Plastic Flat-Mount™ End-Fitting using HKA6-14MM

Part Number Prefix

Mounting Options

10mm T-Slot Fastener Mounting Kit

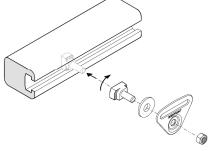
Compatible with Invacare, Quantum, and Motion Concepts slotted rails

HKA10-14MM

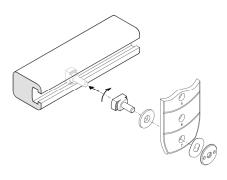
M6 X 14mm stud for metal end-fittings and Evoflex®

HKA10-19MM

M6 X 19mm stud for plastic end-fittings



With Metal Flat-Mount™ End-Fitting using HKA10-14MM



With Evoflex® Hip Belt, using HKA10-14MM stud and washer, and Evoflex® wave spring washer and flange nut

T-Slot Nut with M6 Stud M6 Washer M6 Nyloc Nut

Material:

Steel with anti-rust oil finish, black oxide coated stud, stainless steel washer, zinc plated nut

Tools:

10mm wrench



Typical Breaking Strength:

770kg-f (1,696lb-f)





With Plastic Flat-Mount™ and Plastic Cinch-Mount™ End-Fittings using HKA10-19MM